Medstar Mobile Healthcare

Fort Worth, TX Client 6511





1515 Center Street Lansing, Mi 48096 1 (517) 318-3800 support@EMSSurveyTeam.com www.EMSSurveyTeam.com

EMS System Report

March 1, 2019 to March 31, 2019

Your Score

96.87

Number of Your Patients in this Report

125

Number of Patients in this Report

7,351

Number of Transport Services in All EMS DB

152





Executive Summary

This report contains data from 125 Medstar Mobile Healthcare patients who returned a questionnaire between 03/01/2019 and 03/31/2019.

The overall mean score for the standard questions was **96.87**; this is a difference of **3.79** points from the overall EMS database score of **93.08**.

The current score of **96.87** is a change of **2.95** points from last period's score of **93.92**. This was the **12th** highest overall score for all companies in the database.

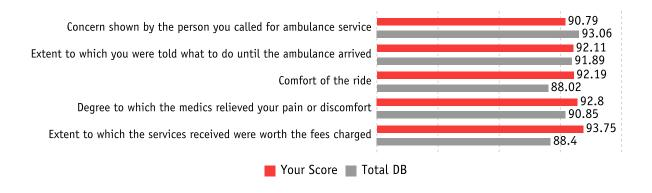
You are ranked **1st** for comparably sized companies in the system.

90.29% of responses to standard questions had a rating of Very Good, the highest rating. **99.48%** of all responses were positive.

5 Highest Scores



5 Lowest Scores

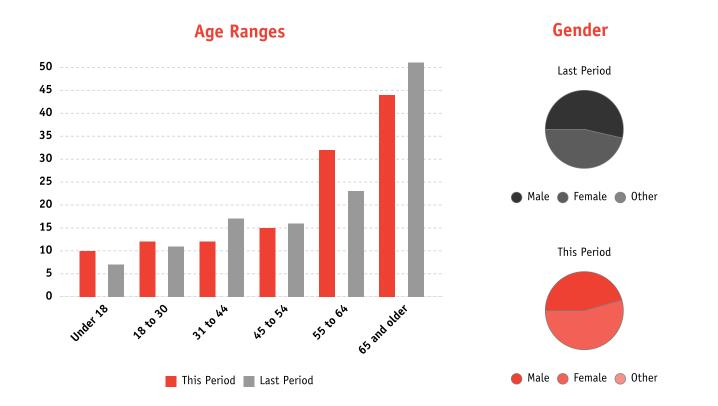






Demographics — This section provides demographic information about the patients who responded to the survey for the current and the previous periods. The information comes from the data you submitted. Compare this demographic data to your eligible population. Generally, the demographic profile will approximate your service population.

		Las	st Period			This	Period	
	Total	Male	Female	Other	Total	Male	Female	Other
Under 18	7	4	3	0	10	4	6	0
18 to 30	11	8	3	0	12	6	6	0
31 to 44	17	10	7	0	12	6	6	0
45 to 54	16	8	8	0	15	9	6	0
55 to 64	23	12	11	0	32	17	15	0
65 and older	51	25	26	0	44	15	29	0
Total	125	67	58	0	125	57	68	0







Dispatch Analysis

This report details results concerning dispatch performance. The report contains the mean scores for each survey item. The first column shows the organization score and the total EMS national database score; the second column is your difference from the database score.

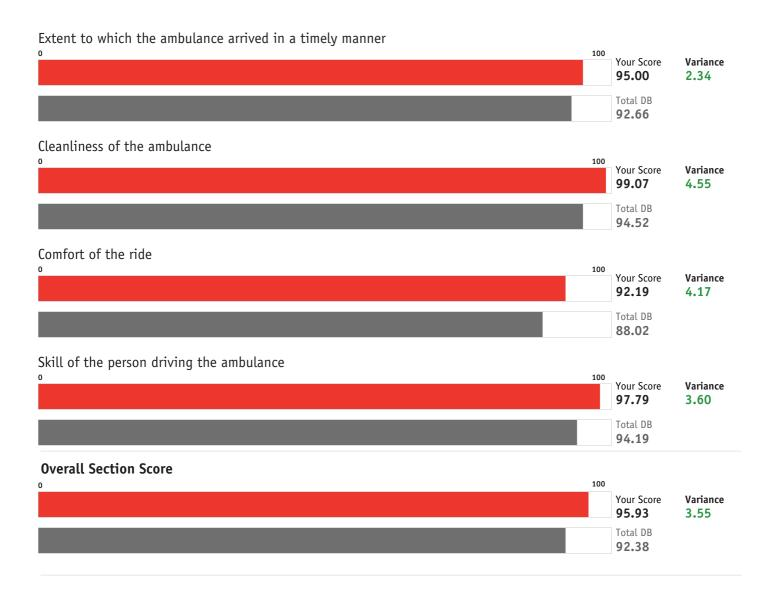
Helpfulness of the person you called for ambulance service Your Score Variance 93.75 0.61 Total DB 93.14 Concern shown by the person you called for ambulance service Your Score Variance 90.79 -2.27 Total DB 93.06 Extent to which you were told what to do until the ambulance arrived Your Score Variance 92.11 0.22 Total DB 91.89 **Overall Section Score** 100 Your Score Variance 92.24 -0.45 Total DB 92.69





Ambulance Analysis

This report details the section results that concern ambulance performance. The report contains the mean scores for each survey item. The first column shows the organization score and the total database score, the second column is your difference from the database score.

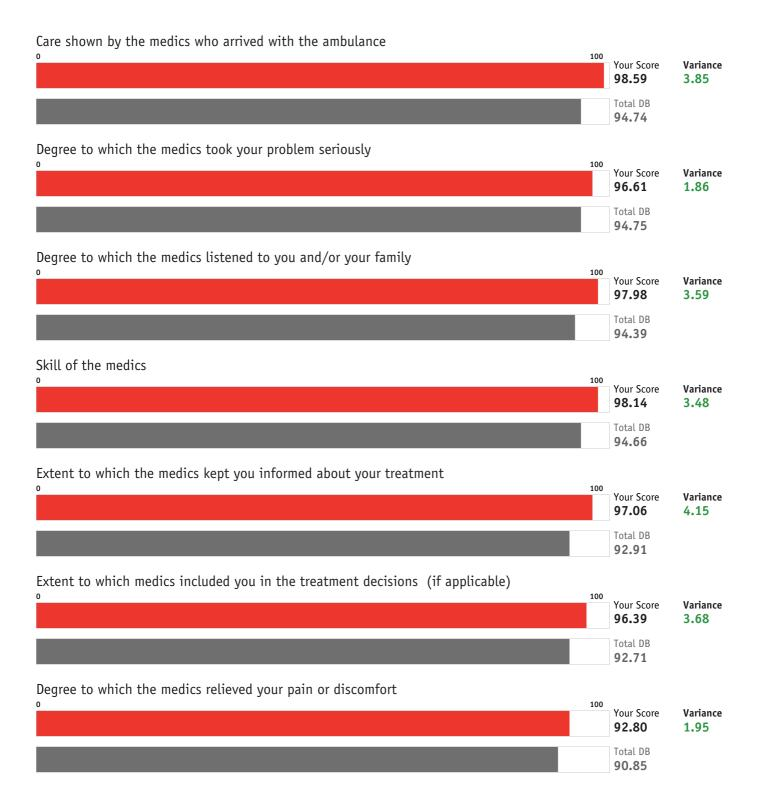






Medic Analysis

This report details the section results that concern medic performance. The report contains the mean scores for each survey item. The first column shows the organization score and the total database score, the second column is your difference from the database score.

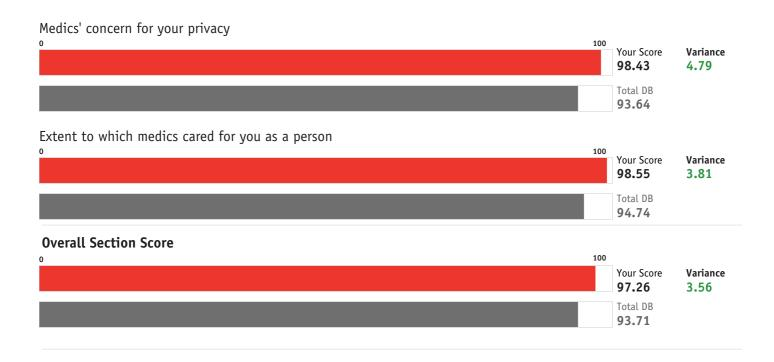






Medic Analysis

This report details the section results that concern medic performance. The report contains the mean scores for each survey item. The first column shows the organization score and the total database score, the second column is your difference from the database score.







Billing Staff Assessment Analysis

This report details the section results that concern office performance. The report contains the mean scores for each survey item. The first column shows the organization score and the total database score, the second column is your difference from the database score.

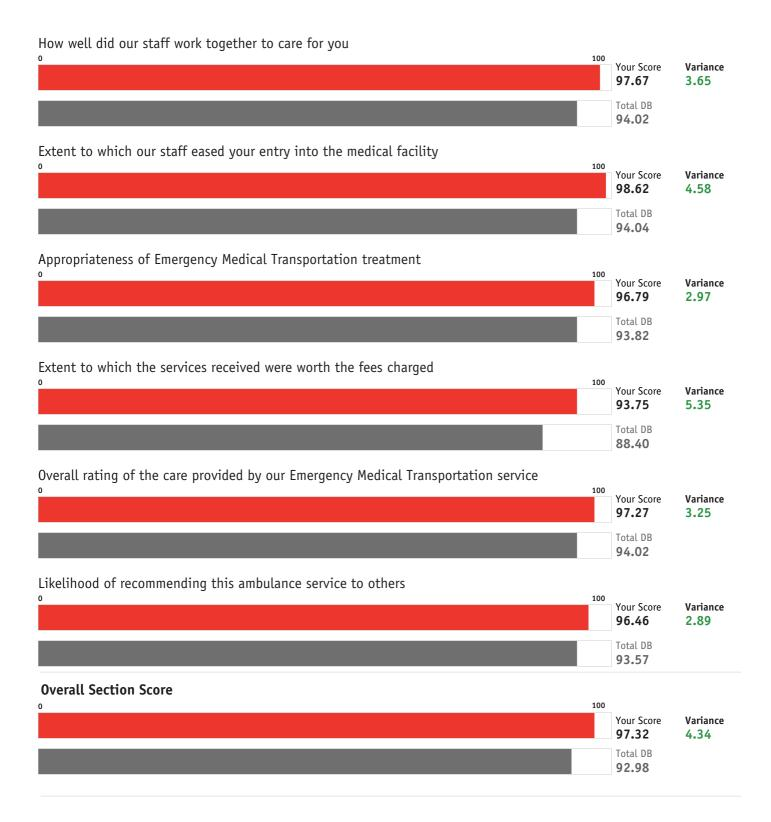






Overall Assessment Analysis

This report details the section results that concern assessment of performance. The report contains the mean scores for each survey item. The first column shows the organization score and the total database score, the second column is your difference from the database score.







Question Analysis

This section lists a synopsis of the information about your individual questions and overall scores for this monthly reporting period. The first column shows the company score from the previous period, the second column shows the change, the third column shows your score for this period and the fourth column shows the total Database score.

Dispatch Analysis	Last Period	•	This Period	
Helpfulness of the person you called for ambulance service	89.58	4.17	93.75	93.14
Concern shown by the person you called for ambulance service	90.97	-0.18	90.79	93.06
Extent to which you were told what to do until the ambulance arrived	92.42	-0.31	92.11	91.89
Ambulance Analysis	Last Period	Change	This Period	Total DB
Extent to which the ambulance arrived in a timely manner	90.86	4.14	95.00	92.66
Cleanliness of the ambulance	95.87	3.20	99.07	94.52
Comfort of the ride	87.62	4.57	92.19	88.02
Skill of the person driving the ambulance	92.70	5.09	97.79	94.19
Medic Analysis	Last Period	Change	This Period	Total DB
Care shown by the medics who arrived with the ambulance	95.29	3.30	98.59	94.74
Degree to which the medics took your problem seriously	95.26	1.35	96.61	94.75
Degree to which the medics listened to you and/or your family	95.18	2.80	97.98	94.39
Skill of the medics	96.19	1.95	98.14	94.66
Extent to which the medics kept you informed about your treatment	94.92	2.14	97.06	92.91
Extent to which medics included you in the treatment decisions (if applicable)	93.30	3.09	96.39	92.71
Degree to which the medics relieved your pain or discomfort	89.42	3.38	92.80	90.85
Medics' concern for your privacy	95.79	2.64	98.43	93.64
Extent to which medics cared for you as a person	95.66	2.89	98.55	94.74
Billing Staff Assessment Analysis	Last Period	Change	This Period	Total DB
Professionalism of the staff in our billing office	66.67	33.33	100.00	89.68
Willingness of the staff in our billing office to address your needs	75.00	25.00	100.00	89.68



March 1, 2019 to March 31, 2019



Question Analysis (Continued)

Overall Assessment Analysis	Last Period	Change	This Period	Total DB
How well did our staff work together to care for you	96.67	1.00	97.67	94.02
Extent to which our staff eased your entry into the medical facility	96.49	2.13	98.62	94.04
Appropriateness of Emergency Medical Transportation treatment	95.09	1.70	96.79	93.82
Extent to which the services received were worth the fees charged	96.15	-2.40	93.75	88.40
Overall rating of the care provided by our Emergency Medical Transportation	94.55	2.72	97.27	94.02
Likelihood of recommending this ambulance service to others	92.40	4.06	96.46	93.57





Monthly Breakdown

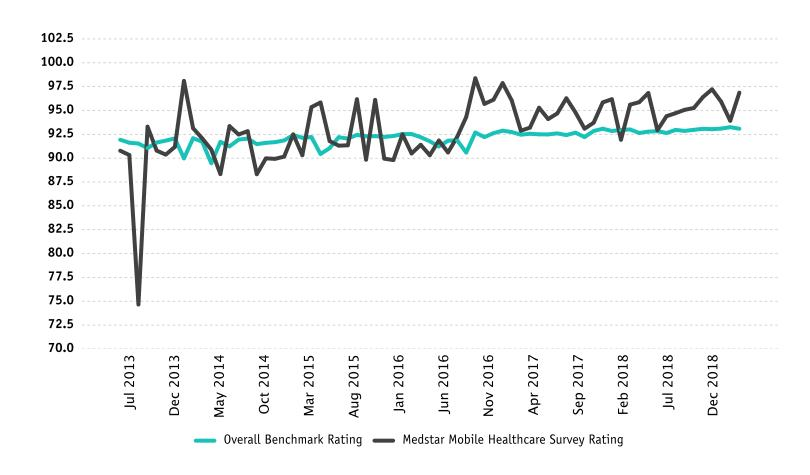
Below are the monthly responses that have been received for your service. It details the individual score for each question as well as the overall company score for that month.

	Mar 2018	Apr 2018	May 2018	Jun 2018	Jul 2018	Aug 2018	Sep 2018	0ct 2018	Nov 2018	Dec 2018	Jan 2019	Feb 2019	Mar 2019
Helpfulness of the person you called for ambulance service	90.87	95.65	97.06	94.02	94.76	92.39	91.47	96.67	97.22	99.00	96.74	89.58	93.75
Concern shown by the person you called for ambulance service	89.32	93.48	95.59	92.88	94.76	93.25	92.76	94.51	96.59	96.00	96.74	90.97	90.79
Extent to which you were told what to do until the ambulance	90.08	93.89	96.88	92.80	93.27	93.77	93.24	98.81	96.43	96.25	93.42	92.42	92.11
Extent to which the ambulance arrived in a timely manner	92.37	95.83	97.54	94.50	92.96	94.54	94.96	94.65	95.34	95.58	96.43	90.86	95.00
Cleanliness of the ambulance	98.02	99.09	98.81	97.14	97.79	98.55	98.18	97.94	98.45	98.48	98.79	95.87	99.07
Comfort of the ride	87.51	90.45	86.72	84.54	90.65	86.82	89.32	92.25	88.98	89.95	85.64	87.62	92.19
Skill of the person driving the ambulance	95.80	96.56	96.27	94.33	98.01	98.01	95.88	96.68	96.68	96.01	94.91	92.70	97.79
Care shown by the medics who arrived with the ambulance	95.98	96.75	96.96	91.84	93.98	93.93	95.67	95.18	97.32	97.79	96.98	95.29	98.59
Degree to which the medics took your problem seriously	96.79	96.58	98.39	93.18	94.19	94.39	96.18	95.10	97.01	97.99	98.19	95.26	96.61
Degree to which the medics listened to you and/or your family	97.17	96.36	97.57	92.72	93.63	94.59	95.88	94.07	96.76	97.97	97.52	95.18	97.98
Skill of the medics	96.73	96.96	97.95	93.10	95.18	94.30	95.70	95.46	97.34	98.96	95.98	96.19	98.14
Extent to which the medics kept you informed about your	95.14	95.66	95.14	90.26	93.04	95.43	92.91	94.72	96.23	98.29	96.67	94.92	97.06
Extent to which medics included you in the treatment decisions	93.75	94.77	94.07	90.33	93.59	93.21	94.02	93.77	93.21	97.39	90.91	93.30	96.39
Degree to which the medics relieved your pain or discomfort	90.61	94.11	93.87	88.49	90.67	90.98	91.12	91.04	91.77	94.55	91.77	89.42	92.80
Medics' concern for your privacy	97.40	96.78	98.13	93.05	95.07	97.35	95.83	98.31	98.86	96.99	96.72	95.79	98.43
Extent to which medics cared for you as a person	96.75	96.33	97.51	92.77	94.56	93.58	96.52	96.15	97.92	98.36	97.54	95.66	98.55
Professionalism of the staff in our billing office	100.00	96.43		100.00	91.67	100.00		100.00	100.00	100.00	100.00	66.67	100.00
Willingness of the staff in our billing office to address your	100.00	96.43		100.00	100.00	100.00		100.00	100.00	91.67	100.00	75.00	100.00
How well did our staff work together to care for you	96.87	96.88	97.91	94.73	95.61	96.88	96.73	95.50	96.95	97.90	98.14	96.67	97.67
Extent to which our staff eased your entry into the medical	98.22	97.58	98.49	96.98	95.38	97.76	98.64	96.88	98.04	99.57	97.51	96.49	98.62
Appropriateness of Emergency Medical Transportation treatment	96.61	96.36	97.18	94.09	94.37	94.88	93.97	94.09	96.55	96.94	96.05	95.09	96.79
Extent to which the services received were worth the fees	100.00	81.42	25.00	100.00	98.21	95.83	83.33	65.20	95.45	91.67	91.67	96.15	93.75
Overall rating of the care provided by our Emergency Medical	97.90	96.04	98.96	92.76	94.49	95.23	95.33	96.46	97.36	97.49	96.29	94.55	97.27
Likelihood of recommending this ambulance service to others	98.22	95.33	99.54	95.17	95.46	95.61	96.08	95.49	97.63	98.28	97.07	92.40	96.46
Your Master Score	95.61	95.87	96.83	92.93	94.40	94.72	95.07	95.26	96.40	97.22	95.92	93.92	96.87
Your Total Responses	125	125	125	125	125	125	125	125	125	125	125	125	125





Monthly tracking of Overall Survey Score







Greatest Increase and Decrease in Scores by Question

Increases Professionalism of the staff in our billing office	Last Period 66.67	This Period 100.00	Change 33.33	Total DB Score 89.68
Willingness of the staff in our billing office to address your needs	75.00	100.00	25.00	89.68
Skill of the person driving the ambulance	92.70	97.79	5.10	94.19
Comfort of the ride	87.62	92.19	4.57	88.02
Helpfulness of the person you called for ambulance service	89.58	93.75	4.17	93.14
Extent to which the ambulance arrived in a timely manner	90.86	95.00	4.14	92.66
Likelihood of recommending this ambulance service to others	92.40	96.46	4.06	93.57
Degree to which the medics relieved your pain or discomfort	89.42	92.80	3.38	90.85
Care shown by the medics who arrived with the ambulance	95.29	98.59	3.30	94.74
Cleanliness of the ambulance	95.87	99.07	3.19	94.52
Decreases	Last Period	This Period	Change	Total DB Score
Extent to which the services received were worth the fees charged	96.15	93.75	-2.40	88.40
Extent to which you were told what to do until the ambulance arrived	92.42	92.11	-0.32	91.89
Concern shown by the person you called for ambulance service	90.97	90.79	-0.18	93.06





Greatest Scores Above Benchmarks by Question

Highest Above Benchmark	This Period	Variance	Total DB Score
Professionalism of the staff in our billing office	100.00	10.32	89.68
Willingness of the staff in our billing office to address your needs	100.00	10.32	89.68
Cleanliness of the ambulance	99.07	4.54	94.52
Extent to which our staff eased your entry into the medical facility	98.62	4.59	94.04
Care shown by the medics who arrived with the ambulance	98.59	3.85	94.74
Extent to which medics cared for you as a person	98.55	3.81	94.74
Medics' concern for your privacy	98.43	4.79	93.64
Skill of the medics	98.14	3.48	94.66
Degree to which the medics listened to you and/or your family	97.98	3.59	94.39
Skill of the person driving the ambulance	97.79	3.61	94.19
95 90 85 80 75 Rrofeesionalism of the stan Care shown by the medic Care shown by the medics concern for yo Care shown by the medics concern for yo Degree to	which the neit.	ine peron divin.	
Your Score ■ Total DB			





Key Drivers — This section shows the relative importance of each question to the respondents' overall satisfaction. The greater the coefficient number, the more important the issue is to your patients' overall satisfaction. The questions are arranged based on their weighted importance value.

Question	Your Score	Correlation Coeffecient
Concern shown by the person you called for ambulance service	90.79	.930588233
Degree to which the medics took your problem seriously	96.61	.840530277
Extent to which medics included you in the treatment decisions (if applicable)	96.39	.816407353
Appropriateness of Emergency Medical Transportation treatment	96.79	.813704532
Extent to which medics cared for you as a person	98.55	.791719181
Extent to which the services received were worth the fees charged	93.75	.765382063
Helpfulness of the person you called for ambulance service	93.75	.760645632
Degree to which the medics relieved your pain or discomfort	92.80	.752304478
How well did our staff work together to care for you	97.67	.744621492
Degree to which the medics listened to you and/or your family	97.98	.735415918
Extent to which our staff eased your entry into the medical facility	98.62	.732467939
Extent to which the medics kept you informed about your treatment	97.06	.729020588
Extent to which you were told what to do until the ambulance arrived	92.11	.650445114
Care shown by the medics who arrived with the ambulance	98.59	.621924094
Extent to which the ambulance arrived in a timely manner	95.00	.621701407
Skill of the medics	98.14	.59046649
Skill of the person driving the ambulance	97.79	.533751114
Comfort of the ride	92.19	.437870342
Medics' concern for your privacy	98.43	.435061829
Cleanliness of the ambulance	99.07	.404122598





Company Comparisons — The following chart gives a comparison of the mean score for each question as scored by comparable companies. Your company is highlighted. There is also a green-shaded highlight of the highest score for each question. This will show how you compare to similar companies.

	Your	Comparison Companies						
	Company	Α	B C D E					
Helpfulness of the person you called for ambulance service	93.75	92.66	92.23	93.45	95.83	94.68	94.23	
Concern shown by the person you called for ambulance service	90.79	94.31	92.42	92.91	95.83	93.58	92.60	
Extent to which you were told what to do until the ambulance	92.11	91.33	90.47	91.81	95.83	94.16	90.35	
Extent to which the ambulance arrived in a timely manner	95.00	91.53	88.25	94.24	92.86	93.80	93.79	
Cleanliness of the ambulance	99.07	92.99	92.34	94.59	96.43	94.18	95.23	
Comfort of the ride	92.19	86.79	85.94	89.15	92.86	89.47	89.38	
Skill of the person driving the ambulance	97.79	94.21	93.45	95.04	100.00	94.18	94.82	
Care shown by the medics who arrived with the ambulance	98.59	93.75	93.43	94.22	87.50	95.05	94.88	
Degree to which the medics took your problem seriously	96.61	93.98	93.49	94.40	87.50	94.64	95.31	
Degree to which the medics listened to you and/or your family	97.98	93.98	93.56	94.24	87.50	93.31	94.64	
Skill of the medics	98.14	94.09	93.56	93.98	91.67	94.09	94.11	
Extent to which the medics kept you informed about your	97.06	91.18	90.68	91.33	95.00	92.69	92.79	
Extent to which medics included you in the treatment decisions (if	96.39	91.96	90.41	90.85	85.00	90.90	92.65	
Degree to which the medics relieved your pain or discomfort	92.80	89.67	89.23	86.58	85.00	91.42	91.19	
Medics' concern for your privacy	98.43	91.33	92.19	91.63	95.83	92.89	92.48	
Extent to which medics cared for you as a person	98.55	93.52	93.58	94.53	95.83	93.69	95.44	
Professionalism of the staff in our billing office	100.00	91.07	91.40	92.35	91.67	91.00	89.90	
Willingness of the staff in our billing office to address your needs	100.00	90.69	91.11	91.46	91.67	91.22	88.55	
How well did our staff work together to care for you	97.67	93.22	93.13	93.40	95.83	94.86	94.17	
Extent to which our staff eased your entry into the medical facility	98.62	94.12	94.29	93.31	95.83	94.16	94.41	
Appropriateness of Emergency Medical Transportation treatment	96.79	93.69	92.88	92.53	100.00	93.75	94.45	
Extent to which the services received were worth the fees charged	93.75	90.96	87.89	86.76	91.67	88.43	90.07	
Overall rating of the care provided by our Emergency Medical	97.27	93.69	93.49	92.32	100.00	94.28	94.87	
Likelihood of recommending this ambulance service to others	96.46	94.68	93.40	92.41	100.00	93.47	94.80	
Overall score	96.87	92.59	91.84	92.55	93.80	93.17	93.36	
National Rank	12	56	64	57	41	49	45	
Comparable Size (Large) Company Rank	1	14	18	15	5	10	8	





Benchmark Comparison

	Your Company	Total DB	Similar Sized	Texas	C.A.A.S.
Total Score	96.87	93.08	92.54	94.36	91.92
Helpfulness of the person you called for ambulance service	93.75	93.14	92.92	94.35	92.25
Concern shown by the person you called for ambulance service	90.79	93.06	92.75	94.14	92.22
Extent to which you were told what to do until the ambulance	92.11	91.89	91.28	93.82	90.56
Extent to which the ambulance arrived in a timely manner	95.00	92.66	92.50	94.79	91.87
Cleanliness of the ambulance	99.07	94.52	94.30	96.62	93.68
Comfort of the ride	92.19	88.02	88.25	91.86	86.89
Skill of the person driving the ambulance	97.79	94.19	93.93	95.72	93.49
Care shown by the medics who arrived with the ambulance	98.59	94.74	94.34	95.97	93.86
Degree to which the medics took your problem seriously	96.61	94.75	94.26	95.89	93.79
Degree to which the medics listened to you and/or your family	97.98	94.39	94.02	95.35	93.64
Skill of the medics	98.14	94.66	94.42	95.80	93.91
Extent to which the medics kept you informed about your	97.06	92.91	92.55	94.60	91.94
Extent to which medics included you in the treatment decisions	96.39	92.71	92.02	94.40	91.44
Degree to which the medics relieved your pain or discomfort	92.80	90.85	90.20	92.43	89.62
Medics' concern for your privacy	98.43	93.64	93.22	95.03	92.79
Extent to which medics cared for you as a person	98.55	94.74	94.43	95.72	93.86
Professionalism of the staff in our billing office	100.00	89.68	89.38	90.57	88.93
Willingness of the staff in our billing office to address your	100.00	89.68	89.38	90.54	88.69
How well did our staff work together to care for you	97.67	94.02	93.69	95.48	93.19
Extent to which our staff eased your entry into the medical	98.62	94.04	93.94	95.92	93.37
Appropriateness of Emergency Medical Transportation treatment	96.79	93.82	93.68	95.44	93.01
Extent to which the services received were worth the fees	93.75	88.40	88.14	90.20	87.10
Overall rating of the care provided by our Emergency Medical	97.27	94.02	93.77	95.12	93.16
Likelihood of recommending this ambulance service to others	96.46	93.57	93.50	94.79	92.83
Number of Surveys for the period	125				





Cumulative Comparisons

This section lists a synopsis of the information about your individual questions and overall scores over the entire lifetime of the dataset. The first column shows the company score and the second column details the total database score.

Overall Facility Rating	Your Score 92.87	Total DB 91.99
Dispatch	92.55	91.78
Helpfulness of the person you called for ambulance service	92.79	92.46
Concern shown by the person you called for ambulance service	92.78	92.22
Extent to which you were told what to do until the ambulance	92.09	90.65
Ambulance	92.78	91.55
Extent to which the ambulance arrived in a timely manner	93.41	91.86
Cleanliness of the ambulance	95.61	94.09
Comfort of the ride	88.19	87.20
Skill of the person driving the ambulance	93.91	93.04
Medic	93.73	92.98
Care shown by the medics who arrived with the ambulance	94.48	94.00
Degree to which the medics took your problem seriously	94.53	93.92
Degree to which the medics listened to you and/or your family	94.28	93.63
Skill of the medics	94.83	94.02
Extent to which the medics kept you informed about your treatment	93.28	92.17
Extent to which medics included you in the treatment decisions (if	92.80	91.94
Degree to which the medics relieved your pain or discomfort	90.10	90.28
Medics' concern for your privacy	94.61	92.94
Extent to which medics cared for you as a person	94.69	93.88
Billing Staff Assessment	87.66	88.41





Cumulative Comparisons (Continued)

	Your Score	Total DB
Overall Facility Rating	92.87	91.99
Billing Staff Assessment	87.66	88.41
Professionalism of the staff in our billing office	87.63	88.35
Willingness of the staff in our billing office to address your needs	87.69	88.47
Overall Assessment	93.55	92.11
How well did our staff work together to care for you	94.73	93.11
Extent to which our staff eased your entry into the medical facility	94.71	93.29
Appropriateness of Emergency Medical Transportation treatment	94.41	93.04
Extent to which the services received were worth the fees charged	88.53	87.20
Overall rating of the care provided by our Emergency Medical	94.45	93.19
Likelihood of recommending this ambulance service to others	94.47	92.81





Top Box Comparisons

The Top Box Analysis displays the number of responses for the entire survey by question and rating. The Top Box itself shows the percentage of "Very Good" responses, the highest rating, for each question. Next to the company rating is the entire EMS DB rating for those same questions.

	Very Poor	Poor	Fair	Good	Very Good	Company % Very Good	EMS DB % Very Good
Overall Company Rating	3	8	34	159	1897	90.29%	77.43%
Dispatch	0	1	4	7	46	79.31%	76.23%
Helpfulness of the person you called for ambulance service	0	0	1	3	16	80.00%	77.62%
Concern shown by the person you called for ambulance service	0	0	3	1	15	78.95%	76.93%
Extent to which you were told what to do until the ambulance arrived	0	1	0	3	15	78.95%	74.14%
Ambulance	0	2	8	49	377	86.47%	75.56%
Extent to which the ambulance arrived in a timely manner	0	1	3	14	97	84.35%	76.29%
Cleanliness of the ambulance	0	0	0	4	103	96.26%	80.27%
Comfort of the ride	0	1	5	22	84	75.00%	65.76%
Skill of the person driving the ambulance	0	0	0	9	93	91.18%	79.91%
Medic	3	3	15	62	949	91.96%	80.55%
Care shown by the medics who arrived with the ambulance	0	0	0	7	117	94.35%	82.94%
Degree to which the medics took your problem seriously	1	0	4	5	115	92.00%	83.74%
Degree to which the medics listened to you and/or your family	0	0	1	8	115	92.74%	82.53%
Skill of the medics	0	0	3	3	115	95.04%	82.61%
Extent to which the medics kept you informed about your treatment	0	0	1	12	106	89.08%	78.21%





Top Box Comparisons (Continued)

	Very Poor	Poor	Fair	Good	Very Good	Company % Very Good	EMS DB % Very Good
Overall Company Rating	3	8	34	159	1897	90.29%	77.43%
Extent to which medics included you in the treatment decisions (if applicable)	0	0	2	8	73	87.95%	78.43%
Degree to which the medics relieved your pain or discomfort	1	3	2	13	85	81.73%	73.52%
Medics' concern for your privacy	1	0	1	1	108	97.30%	79.29%
Extent to which medics cared for you as a person	0	0	1	5	115	95.04%	83.69%
Billing Staff Assessment	0	0	0	0	6	100.00%	65.63%
Professionalism of the staff in our billing office	0	0	0	0	3	100.00%	65.38%
Willingness of the staff in our billing office to address your needs	0	0	0	0	3	100.00%	65.88%
Overall Assessment	0	2	7	41	519	91.21%	78.51%
How well did our staff work together to care for you	0	0	2	7	109	92.37%	80.26%
Extent to which our staff eased your entry into the medical facility	0	0	0	6	103	94.50%	80.32%
Appropriateness of Emergency Medical Transportation treatment	0	1	1	9	98	89.91%	79.94%
Extent to which the services received were worth the fees charged	0	0	0	2	6	75.00%	68.41%
Overall rating of the care provided by our Emergency Medical Transportation service	0	0	1	11	107	89.92%	80.92%
Likelihood of recommending this ambulance service to others	0	1	3	6	96	90.57%	81.19%

