## Medstar Mobile Healthcare

Fort Worth, TX Client 6511





1515 Center Street Lansing, Mi 48096 1 (877) 583-3100 service@EMSSurveyTeam.com www.EMSSurveyTeam.com

# **EMS System Report**

April 1, 2018 to June 30, 2018

Your Score

95.22

Number of Your Patients in this Report

375

Number of Patients in this Report

20,580

Number of Transport Services in All EMS DB

147





## **Executive Summary**

This report contains data from **375 Medstar Mobile Healthcare** patients who returned a questionnaire between **04/01/2018** and **06/30/2018**.

The overall mean score for the standard questions was **95.22**; this is a difference of **2.49** points from the overall EMS database score of **92.73**.

The current score of **95.22** is a change of **0.69** points from last period's score of **94.53**. This was the **19th** highest overall score for all companies in the database.

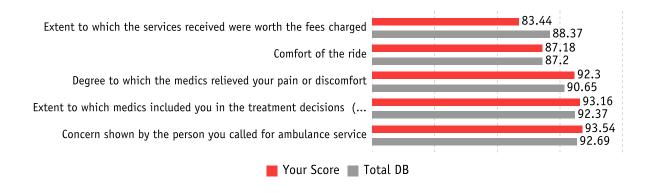
You are ranked **2nd** for comparably sized companies in the system.

**88.59%** of responses to standard questions had a rating of Very Good, the highest rating. **97.51%** of all responses were positive.

#### **5 Highest Scores**



#### **5 Lowest Scores**

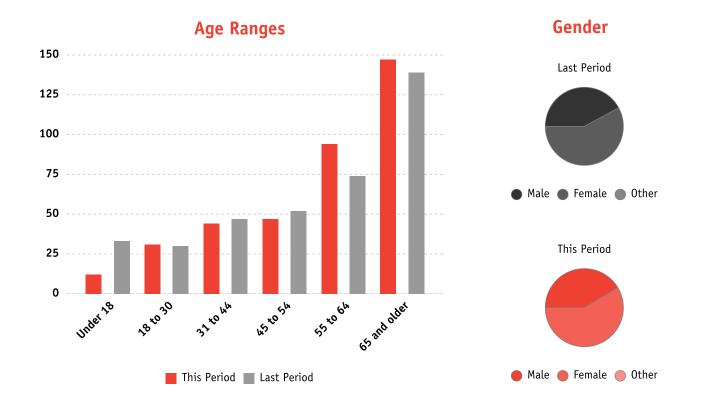






**Demographics** — This section provides demographic information about the patients who responded to the survey for the current and the previous periods. The information comes from the data you submitted. Compare this demographic data to your eligible population. Generally, the demographic profile will approximate your service population.

		Las	st Period			This	Period	
	Total	Male	Female	<b>Other</b>	Total	Male	Female	Other
Under 18	33	14	19	0	12	7	5	0
18 to 30	30	14	16	0	31	8	23	0
31 to 44	47	20	27	0	44	17	27	0
45 to 54	52	19	33	0	47	18	29	0
55 to 64	74	39	35	0	94	45	49	0
65 and older	139	52	87	0	147	60	87	0
Total	375	158	217	0	375	155	220	0

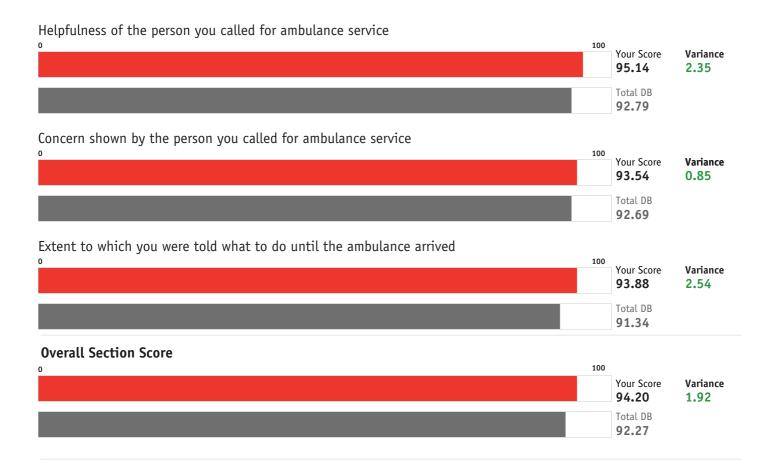






#### **Dispatch Analysis**

This report details results concerning dispatch performance. The report contains the mean scores for each survey item. The first column shows the organization score and the total EMS national database score; the second column is your difference from the database score.

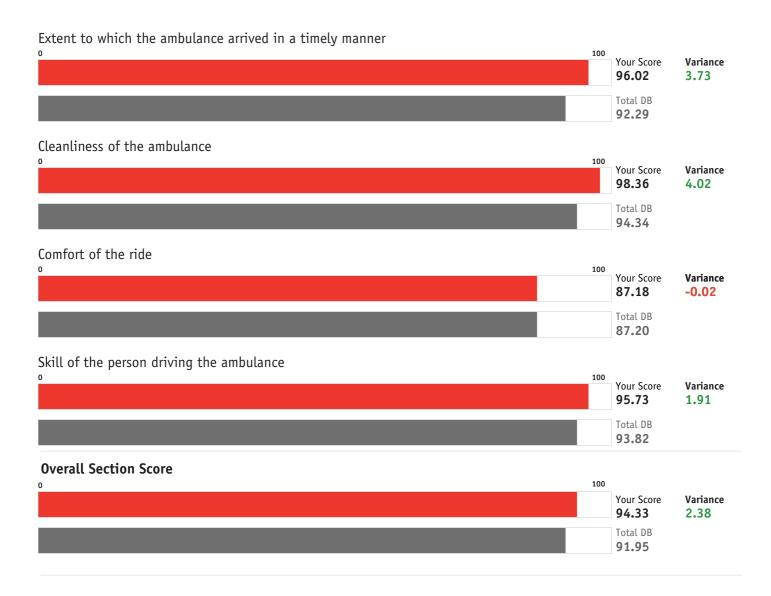






#### **Ambulance Analysis**

This report details the section results that concern ambulance performance. The report contains the mean scores for each survey item. The first column shows the organization score and the total database score, the second column is your difference from the database score.







#### **Medic Analysis**

This report details the section results that concern medic performance. The report contains the mean scores for each survey item. The first column shows the organization score and the total database score, the second column is your difference from the database score.

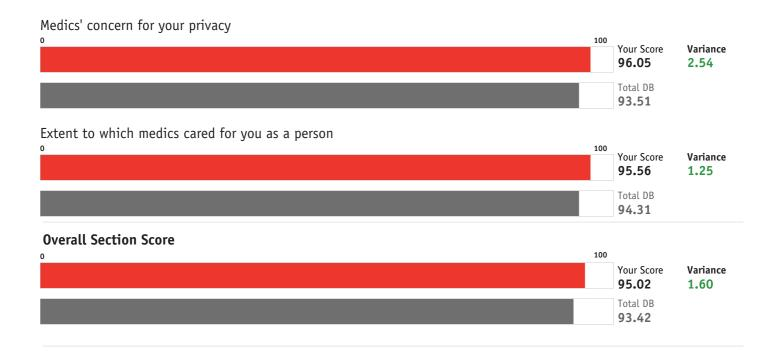






### **Medic Analysis**

This report details the section results that concern medic performance. The report contains the mean scores for each survey item. The first column shows the organization score and the total database score, the second column is your difference from the database score.







#### **Billing Staff Assessment Analysis**

This report details the section results that concern office performance. The report contains the mean scores for each survey item. The first column shows the organization score and the total database score, the second column is your difference from the database score.







#### **Overall Assessment Analysis**

This report details the section results that concern assessment of performance. The report contains the mean scores for each survey item. The first column shows the organization score and the total database score, the second column is your difference from the database score.





## April 1, 2018 to June 30, 2018



#### **Question Analysis**

This section lists a synopsis of the information about your individual questions and overall scores for this monthly reporting period. The first column shows the company score from the previous period, the second column shows the change, the third column shows your score for this period and the fourth column shows the total Database score.

Dispatch Analysis	Last Period	Change	This Period	Total DB
Helpfulness of the person you called for ambulance service	91.43	3.71	95.14	92.79
Concern shown by the person you called for ambulance service	89.54	4.00	93.54	92.69
Extent to which you were told what to do until the ambulance arrived	92.15	1.73	93.88	91.34
Ambulance Analysis	Last Period	•	This Period	Total DB
Extent to which the ambulance arrived in a timely manner	92.23	3.79	96.02	92.29
Cleanliness of the ambulance	97.57	0.79	98.36	94.34
Comfort of the ride	87.85	-0.67	87.18	87.20
Skill of the person driving the ambulance	96.01	-0.28	95.73	93.82
Medic Analysis	Last Period	Change	This Period	Total DB
Care shown by the medics who arrived with the ambulance	94.85	0.31	95.16	94.39
Degree to which the medics took your problem seriously	95.25	0.80	96.05	94.31
Degree to which the medics listened to you and/or your family	95.35	0.20	95.55	94.10
Skill of the medics	95.63	0.40	96.03	94.39
Extent to which the medics kept you informed about your treatment	93.77	-0.00	93.77	92.71
Extent to which medics included you in the treatment decisions (if applicable)	93.66	-0.50	93.16	92.37
Degree to which the medics relieved your pain or discomfort	88.57	3.73	92.30	90.65
Medics' concern for your privacy	96.60	-0.55	96.05	93.51
Extent to which medics cared for you as a person	95.01	0.55	95.56	94.31
Billing Staff Assessment Analysis	Last Period	Change	This Period	Total DB
Professionalism of the staff in our billing office	96.74	0.48	97.22	88.85
Willingness of the staff in our billing office to address your needs	96.74	0.48	97.22	89.13



#### Medstar Mobile Healthcare

## April 1, 2018 to June 30, 2018



## Question Analysis (Continued)

Overall Assessment Analysis	Last Period	Change	This Period	Total DB
How well did our staff work together to care for you	96.25	0.25	96.50	93.57
Extent to which our staff eased your entry into the medical facility	97.21	0.52	97.73	93.79
Appropriateness of Emergency Medical Transportation treatment	95.45	0.49	95.94	93.51
Extent to which the services received were worth the fees charged	91.73	-8.29	83.44	88.37
Overall rating of the care provided by our Emergency Medical Transportation	95.54	0.40	95.94	93.66
Likelihood of recommending this ambulance service to others	96.46	0.28	96.74	93.22





## **Monthly Breakdown**

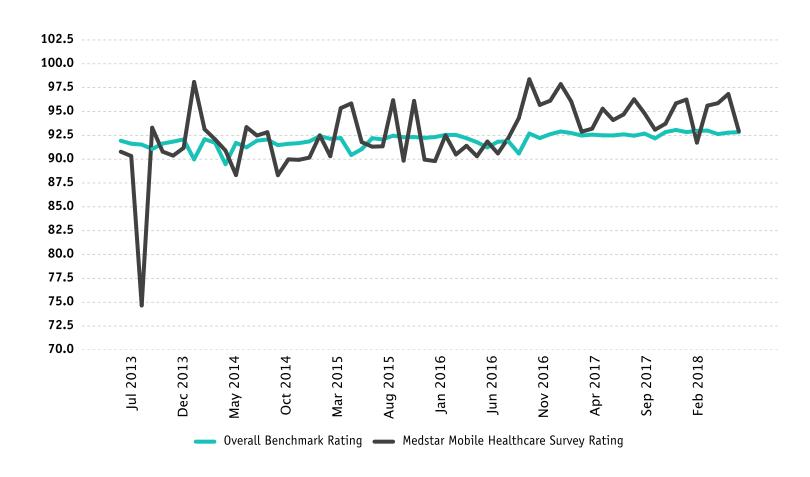
Below are the monthly responses that have been received for your service. It details the individual score for each question as well as the overall company score for that month.

	Jun 2017	Jul 2017	Aug 2017	Sep 2017	0ct 2017	Nov 2017	Dec 2017	Jan 2018	Feb 2018	Mar 2018	Apr 2018	May 2018	Jun 2018
Helpfulness of the person you called for ambulance service	92.13	95.00	89.95	94.76	90.47	96.43	92.57	95.97	88.18	90.87	95.65	97.06	94.02
Concern shown by the person you called for ambulance service	91.06	95.93	92.86	96.53	92.65	93.42	90.63	97.41	83.36	89.32	93.48	95.59	92.88
Extent to which you were told what to do until the ambulance	92.94	97.62	92.17	95.03	94.53	92.11	93.18	97.50	89.22	90.08	93.89	96.88	92.80
Extent to which the ambulance arrived in a timely manner	95.61	92.78	92.52	96.03	94.81	93.52	94.92	94.25	90.07	92.37	95.83	97.54	94.50
Cleanliness of the ambulance	96.27	97.79	97.22	97.14	93.63	95.51	98.67	99.45	95.31	98.02	99.09	98.81	97.14
Comfort of the ride	88.82	89.17	92.62	90.09	87.27	85.50	93.07	90.05	85.99	87.51	90.45	86.72	84.54
Skill of the person driving the ambulance	93.86	95.19	98.38	94.40	92.42	93.67	97.04	97.65	94.66	95.80	96.56	96.27	94.33
Care shown by the medics who arrived with the ambulance	94.89	94.83	98.15	95.09	92.19	94.43	97.31	96.96	91.55	95.98	96.75	96.96	91.84
Degree to which the medics took your problem seriously	94.38	96.25	97.72	95.39	91.98	94.72	96.85	98.09	90.93	96.79	96.58	98.39	93.18
Degree to which the medics listened to you and/or your family	95.33	95.31	98.13	95.83	94.41	94.75	97.27	97.23	91.63	97.17	96.36	97.57	92.72
Skill of the medics	95.98	96.40	97.22	95.09	92.96	94.96	96.93	97.12	93.08	96.73	96.96	97.95	93.10
Extent to which the medics kept you informed about your	94.09	94.25	95.62	93.29	91.37	94.83	95.62	95.17	90.93	95.14	95.66	95.14	90.26
Extent to which medics included you in the treatment decisions	95.98	95.46	95.76	95.47	92.93	92.51	93.85	94.48	93.05	93.75	94.77	94.07	90.33
Degree to which the medics relieved your pain or discomfort	89.68	87.52	94.14	89.98	90.78	88.40	90.57	90.86	84.36	90.61	94.11	93.87	88.49
Medics' concern for your privacy	95.23	96.43	98.02	96.46	93.95	93.70	97.12	97.71	94.74	97.40	96.78	98.13	93.05
Extent to which medics cared for you as a person	95.81	96.64	98.04	95.65	93.94	94.46	96.03	97.62	90.73	96.75	96.33	97.51	92.77
Professionalism of the staff in our billing office	84.69	82.21	100.00	89.67	95.83	96.43	94.23	93.18	100.00	100.00	96.43		100.00
Willingness of the staff in our billing office to address your	83.42	92.31	100.00	91.75	91.67	96.43	94.23	93.18	100.00	100.00	96.43		100.00
How well did our staff work together to care for you	95.05	96.28	97.27	95.61	94.28	94.75	96.79	96.88	94.91	96.87	96.88	97.91	94.73
Extent to which our staff eased your entry into the medical	95.84	95.83	97.41	96.13	96.14	96.20	97.52	97.62	95.67	98.22	97.58	98.49	96.98
Appropriateness of Emergency Medical Transportation treatment	95.78	95.54	97.99	97.92	94.96	95.68	97.19	95.90	93.64	96.61	96.36	97.18	94.09
Extent to which the services received were worth the fees	84.94	76.93	92.39	89.25	89.17	91.97	92.24	100.00	75.20	100.00	81.42	25.00	100.00
Overall rating of the care provided by our Emergency Medical	94.14	96.22	94.89	94.28	94.81	94.79	96.65	95.48	92.85	97.90	96.04	98.96	92.76
Likelihood of recommending this ambulance service to others	96.11	97.92	97.77	95.30	94.73	95.35	96.29	97.99	92.62	98.22	95.33	99.54	95.17
Your Master Score	94.10	94.69	96.28	94.80	93.09	93.72	95.85	96.25	91.73	95.61	95.87	96.83	92.93
Your Total Responses	125	125	125	125	125	125	125	125	125	125	125	125	125





## Monthly tracking of Overall Survey Score







## Greatest Increase and Decrease in Scores by Question

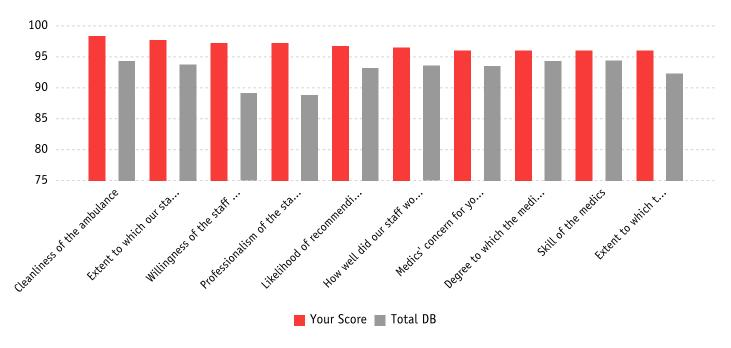
Increases	Last Period	This Period	Change	Total DB Score
Concern shown by the person you called for ambulance service	89.54	93.54	4.00	92.69
Extent to which the ambulance arrived in a timely manner	92.23	96.02	3.78	92.29
Degree to which the medics relieved your pain or discomfort	88.57	92.30	3.73	90.65
Helpfulness of the person you called for ambulance service	91.43	95.14	3.71	92.79
Extent to which you were told what to do until the ambulance arrived	92.15	93.88	1.73	91.34
Degree to which the medics took your problem seriously	95.25	96.05	0.80	94.31
Cleanliness of the ambulance	97.57	98.36	0.79	94.34
Extent to which medics cared for you as a person	95.01	95.56	0.55	94.31
Extent to which our staff eased your entry into the medical facility	97.21	97.73	0.52	93.79
Appropriateness of Emergency Medical Transportation treatment	95.45	95.94	0.49	93.51
Decreases  Extent to which the services received were worth the fees charged	Last Period 91.73	This Period 83.44	Change -8.29	Total DB Score 88.37
Comfort of the ride	87.85	87.18	-0.67	87.20
Medics' concern for your privacy	96.60	96.05	-0.54	93.51
Extent to which medics included you in the treatment decisions (if applicable)	93.66	93.16	-0.50	92.37
Skill of the person driving the ambulance	96.01	95.73	-0.27	93.82
Extent to which the medics kept you informed about your treatment	93.77	93.77	-0.00	92.71





#### **Greatest Scores Above Benchmarks by Question**

Highest Above Benchmark	This Period	Variance	Total DB Score
Cleanliness of the ambulance	98.36	4.02	94.34
Extent to which our staff eased your entry into the medical facility	97.73	3.94	93.79
Willingness of the staff in our billing office to address your needs	97.22	8.10	89.13
Professionalism of the staff in our billing office	97.22	8.38	88.85
Likelihood of recommending this ambulance service to others	96.74	3.52	93.22
How well did our staff work together to care for you	96.50	2.93	93.57
Medics' concern for your privacy	96.05	2.55	93.51
Degree to which the medics took your problem seriously	96.05	1.74	94.31
Skill of the medics	96.03	1.64	94.39
Extent to which the ambulance arrived in a timely manner	96.02	3.72	92.29







**Key Drivers** — This section shows the relative importance of each question to the respondents' overall satisfaction. The greater the coefficient number, the more important the issue is to your patients' overall satisfaction. The questions are arranged based on their weighted importance value.

Question	Your Score	Correlation Coeffecient
Professionalism of the staff in our billing office	97.22	.949360446
Willingness of the staff in our billing office to address your needs	97.22	.949360446
Extent to which medics cared for you as a person	95.56	.909982436
Medics' concern for your privacy	96.05	.904815492
Appropriateness of Emergency Medical Transportation treatment	95.94	.892334481
Skill of the medics	96.03	.889465463
Extent to which medics included you in the treatment decisions (if applicable)	93.16	.887487134
Degree to which the medics listened to you and/or your family	95.55	.882113205
How well did our staff work together to care for you	96.50	.879722258
Care shown by the medics who arrived with the ambulance	95.16	.870810121
Extent to which the medics kept you informed about your treatment	93.77	.866127442
Degree to which the medics took your problem seriously	96.05	.856151744
Extent to which our staff eased your entry into the medical facility	97.73	.840289542
Degree to which the medics relieved your pain or discomfort	92.30	.783010125
Concern shown by the person you called for ambulance service	93.54	.711139284
Cleanliness of the ambulance	98.36	.705370607
Helpfulness of the person you called for ambulance service	95.14	.687337627
Extent to which you were told what to do until the ambulance arrived	93.88	.687317491
Extent to which the ambulance arrived in a timely manner	96.02	.633093867
Skill of the person driving the ambulance	95.73	.59959375
Comfort of the ride	87.18	.587111575
Extent to which the services received were worth the fees charged	83.44	.530765956





**Company Comparisons** — The following chart gives a comparison of the mean score for each question as scored by comparable companies. Your company is highlighted. There is also a green-shaded highlight of the highest score for each question. This will show how you compare to similar companies.

	Your	Comparison Companies					
	Company	Α	В	С	D	Ε	F
Helpfulness of the person you called for ambulance service	95.14	92.61	90.85	93.98	92.84	94.50	94.93
Concern shown by the person you called for ambulance service	93.54	92.71	91.20	93.44	92.73	95.36	94.83
Extent to which you were told what to do until the ambulance	93.88	90.21	90.80	91.94	90.85	94.34	92.70
Extent to which the ambulance arrived in a timely manner	96.02	89.36	89.71	93.62	91.11	92.69	93.54
Cleanliness of the ambulance	98.36	94.11	92.71	94.12	92.98	94.95	95.58
Comfort of the ride	87.18	86.44	84.90	88.12	87.66	89.20	90.49
Skill of the person driving the ambulance	95.73	93.23	92.51	94.21	92.91	94.45	95.55
Care shown by the medics who arrived with the ambulance	95.16	93.70	93.97	94.73	94.30	95.56	96.44
Degree to which the medics took your problem seriously	96.05	92.94	93.77	94.85	94.38	95.72	97.24
Degree to which the medics listened to you and/or your family	95.55	92.70	93.37	94.58	94.05	95.42	96.47
Skill of the medics	96.03	93.68	93.87	95.06	93.75	94.93	96.19
Extent to which the medics kept you informed about your	93.77	91.40	92.27	93.10	92.30	93.88	95.29
Extent to which medics included you in the treatment decisions (if	93.16	91.17	92.01	93.08	92.59	93.46	94.65
Degree to which the medics relieved your pain or discomfort	92.30	89.06	91.10	91.74	90.29	90.86	93.90
Medics' concern for your privacy	96.05	92.60	92.87	94.17	92.81	94.31	95.54
Extent to which medics cared for you as a person	95.56	93.47	93.97	94.66	94.53	94.89	96.23
Professionalism of the staff in our billing office	97.22	90.27	88.56	88.56	86.78	91.75	93.59
Willingness of the staff in our billing office to address your needs	97.22	90.09	89.35	88.91	85.34	92.25	93.10
How well did our staff work together to care for you	96.50	92.46	92.33	94.08	92.80	94.48	95.57
Extent to which our staff eased your entry into the medical facility $% \left( \frac{1}{2}\right) =\frac{1}{2}\left( \frac{1}{2}\right) \left( \frac{1}{2}\right) \left($	97.73	93.23	93.05	94.39	93.23	94.38	95.56
Appropriateness of Emergency Medical Transportation treatment	95.94	92.48	92.64	94.34	92.63	93.41	95.49
Extent to which the services received were worth the fees charged	83.44	89.84	87.67	90.37	88.56	89.84	91.93
Overall rating of the care provided by our Emergency Medical	95.94	92.80	92.61	94.24	92.55	93.64	95.81
Likelihood of recommending this ambulance service to others	96.74	92.34	92.25	94.01	92.60	94.90	95.15
Overall score	95.22	91.89	91.72	93.36	92.18	93.81	94.95
National Rank	19	63	66	40	59	36	20
Comparable Size (Large) Company Rank	2	15	17	7	12	5	3





## **Benchmark Comparison**

	Your Company	Total DB	Similar Sized	Texas	C.A.A.S.
Total Score	95.22	92.73	92.35	94.23	92.05
Helpfulness of the person you called for ambulance service	95.14	92.79	92.76	94.40	92.32
Concern shown by the person you called for ambulance service	93.54	92.69	92.70	94.50	92.33
Extent to which you were told what to do until the ambulance	93.88	91.34	91.17	93.69	90.72
Extent to which the ambulance arrived in a timely manner	96.02	92.29	92.17	94.66	91.61
Cleanliness of the ambulance	98.36	94.34	94.24	96.13	93.96
Comfort of the ride	87.18	87.20	87.25	89.85	86.44
Skill of the person driving the ambulance	95.73	93.82	93.66	95.22	93.35
Care shown by the medics who arrived with the ambulance	95.16	94.39	94.22	95.54	94.03
Degree to which the medics took your problem seriously	96.05	94.31	94.19	95.61	94.00
Degree to which the medics listened to you and/or your family	95.55	94.10	93.92	95.56	93.69
Skill of the medics	96.03	94.39	94.22	95.74	94.03
Extent to which the medics kept you informed about your	93.77	92.71	92.54	94.39	92.22
Extent to which medics included you in the treatment decisions	93.16	92.37	92.16	94.36	91.79
Degree to which the medics relieved your pain or discomfort	92.30	90.65	90.47	92.49	90.09
Medics' concern for your privacy	96.05	93.51	93.35	95.08	93.15
Extent to which medics cared for you as a person	95.56	94.31	94.14	95.50	93.96
Professionalism of the staff in our billing office	97.22	88.85	88.70	90.81	88.74
Willingness of the staff in our billing office to address your	97.22	89.13	88.97	91.45	88.97
How well did our staff work together to care for you	96.50	93.57	93.41	95.37	93.17
Extent to which our staff eased your entry into the medical	97.73	93.79	93.66	95.39	93.51
Appropriateness of Emergency Medical Transportation treatment	95.94	93.51	93.42	94.82	93.13
Extent to which the services received were worth the fees	83.44	88.37	88.27	90.52	87.85
Overall rating of the care provided by our Emergency Medical	95.94	93.66	93.51	94.93	93.31
Likelihood of recommending this ambulance service to others	96.74	93.22	93.20	95.49	92.82
Number of Surveys for the period	375				





## **Cumulative Comparisons**

This section lists a synopsis of the information about your individual questions and overall scores over the entire lifetime of the dataset. The first column shows the company score and the second column details the total database score.

Overall Facility Rating	Your Score <b>92.61</b>	Total DB <b>91.89</b>
Dispatch	92.35	91.67
Helpfulness of the person you called for ambulance service	92.61	92.38
Concern shown by the person you called for ambulance service	92.63	92.14
Extent to which you were told what to do until the ambulance	91.82	90.50
Ambulance	92.48	91.46
Extent to which the ambulance arrived in a timely manner	93.23	91.78
Cleanliness of the ambulance	95.18	94.00
Comfort of the ride	88.01	87.13
Skill of the person driving the ambulance	93.51	92.93
Medic	93.42	92.88
Care shown by the medics who arrived with the ambulance	94.18	93.91
Degree to which the medics took your problem seriously	94.25	93.83
Degree to which the medics listened to you and/or your family	93.97	93.54
Skill of the medics	94.55	93.95
Extent to which the medics kept you informed about your treatment	92.87	92.06
Extent to which medics included you in the treatment decisions (if	92.64	91.84
Degree to which the medics relieved your pain or discomfort	89.85	90.20
	94.15	92.83
Medics' concern for your privacy	5 = 5	
Medics' concern for your privacy  Extent to which medics cared for you as a person	94.34	93.78





## **Cumulative Comparisons** (Continued)

	Your Score	Total DB
Overall Facility Rating	92.61	91.89
Billing Staff Assessment	87.71	88.3
Professionalism of the staff in our billing office	87.69	88.24
Willingness of the staff in our billing office to address your needs	87.73	88.35
Overall Assessment	93.23	92
How well did our staff work together to care for you	94.32	93.01
Extent to which our staff eased your entry into the medical facility	94.14	93.19
Appropriateness of Emergency Medical Transportation treatment	94.21	92.94
Extent to which the services received were worth the fees charged	88.41	87.04
Overall rating of the care provided by our Emergency Medical	94.15	93.09
Likelihood of recommending this ambulance service to others	94.16	92.71





#### **Top Box Comparisons**

The Top Box Analysis displays the number of responses for the entire survey by question and rating. The Top Box itself shows the percentage of "Very Good" responses, the highest rating, for each question. Next to the company rating is the entire EMS DB rating for those same questions.

	Very Poor	Poor	Fair	Good	Very Good	Company % Very Good	EMS DB % Very Good
Overall Company Rating	86	67	85	463	5441	88.59%	76.52%
Dispatch	3	4	9	35	280	84.59%	74.99%
Helpfulness of the person you called for ambulance service	1	1	3	9	99	87.61%	76.60%
Concern shown by the person you called for ambulance service	1	1	2	18	90	80.36%	75.68%
Extent to which you were told what to do until the ambulance arrived	1	2	4	8	91	85.85%	72.68%
Ambulance	10	15	30	124	1005	84.88%	74.59%
Extent to which the ambulance arrived in a timely manner	1	3	5	32	304	88.12%	75.62%
Cleanliness of the ambulance	1	1	0	11	261	95.26%	79.85%
Comfort of the ride	6	8	23	55	198	68.28%	63.81%
Skill of the person driving the ambulance	2	3	2	26	242	88.00%	79.08%
Medic	52	36	32	216	2648	88.74%	79.73%
Care shown by the medics who arrived with the ambulance	6	5	4	25	331	89.22%	82.08%
Degree to which the medics took your problem seriously	5	3	6	18	340	91.40%	82.65%
Degree to which the medics listened to you and/or your family	7	3	3	23	333	90.24%	81.93%
Skill of the medics	5	4	3	20	332	91.21%	81.92%
Extent to which the medics kept you informed about your treatment	7	6	5	31	299	85.92%	77.53%





## Top Box Comparisons (Continued)

	Very Poor	Poor	Fair	Good	Very Good	Company % Very Good	EMS DB % Very Good
Overall Company Rating	86	67	85	463	5441	88.59%	76.52%
Extent to which medics included you in the treatment decisions (if applicable)	3	5	0	15	130	84.97%	77.01%
Degree to which the medics relieved your pain or discomfort	6	4	8	41	242	80.40%	72.87%
Medics' concern for your privacy	6	3	1	20	317	91.35%	78.87%
Extent to which medics cared for you as a person	7	3	2	23	324	90.25%	82.74%
Billing Staff Assessment	0	0	0	2	16	88.89%	64.48%
Professionalism of the staff in our billing office	0	0	0	1	8	88.89%	64.05%
Willingness of the staff in our billing office to address your needs	0	0	0	1	8	88.89%	64.91%
Overall Assessment	21	12	14	86	1492	91.82%	77.78%
How well did our staff work together to care for you	5	2	2	18	314	92.08%	79.25%
Extent to which our staff eased your entry into the medical facility	1	2	1	16	288	93.51%	79.61%
Appropriateness of Emergency Medical Transportation treatment	4	2	3	21	271	90.03%	79.41%
Extent to which the services received were worth the fees charged	2	1	0	1	14	77.78%	68.03%
Overall rating of the care provided by our Emergency Medical Transportation service	4	3	6	19	312	90.70%	80.40%
Likelihood of recommending this ambulance service to others	5	2	2	11	293	93.61%	79.97%

